Insights into Different Case Studies

Esra AYDINOĞLU






Şişecam Group



















Şişecam - Business Segments









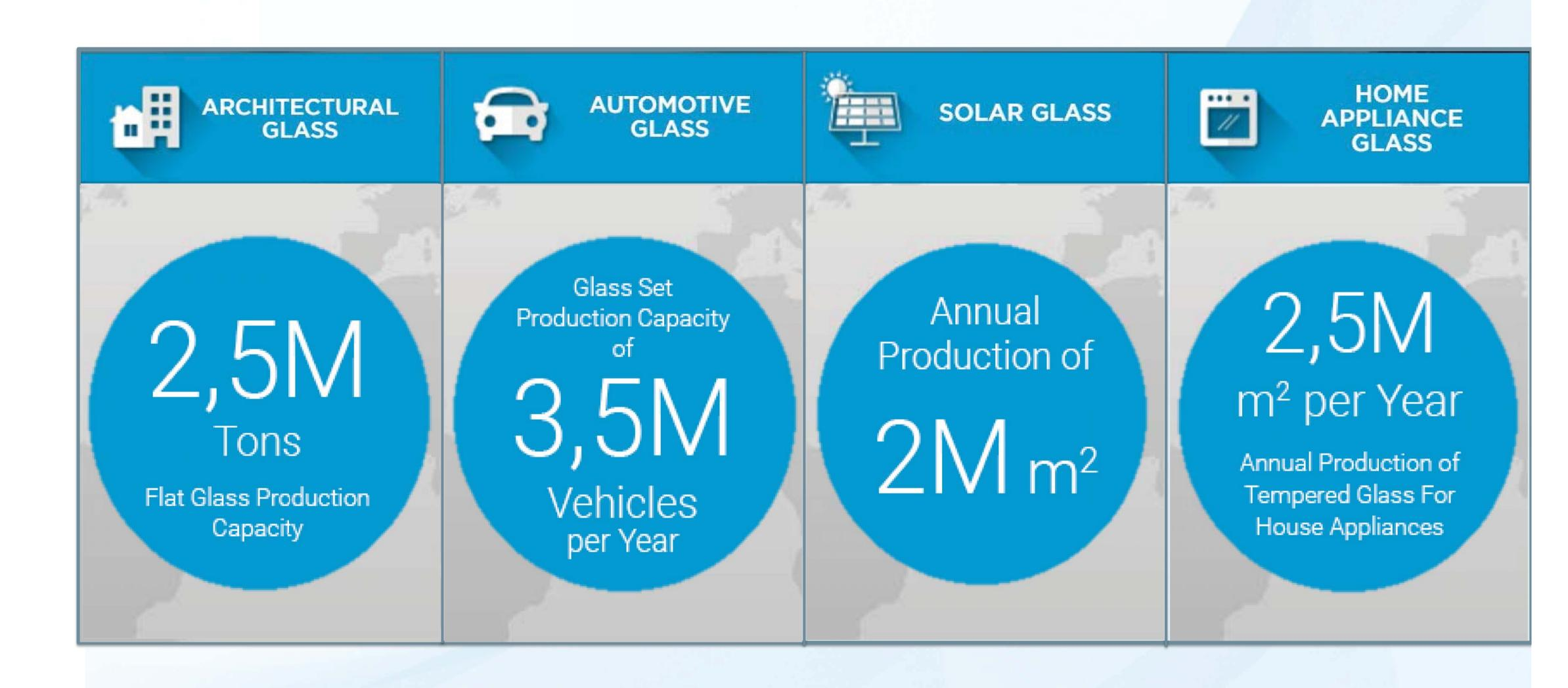
Production

10 Countries

17
Factories



Şişecam Flat Glass – Business Segments





Glass is..

Remarkable material with extraordinary properties

- ✓ transparent
- ✓ prevents entrance and infiltration of water
- ✓ establishes a connection with the natural world

Phenomenally strong – even structural component in buildings

Provides quality to our lives

- √ Thermal comfort
- ✓ Acoustic barrier

Expectations of Architecture from Glass


With the latest architectural trends;

- ✓ Glass area increasing
- ✓ Creating safety and security needs


Green building certification systems require buildings;


- ✓ natural light
- √ maximum heat and solar control

Şişecam Headquarters – Heart of Glass









Sustainable Sites (SS)

Regional Priority

Water Efficiency (WE) Energy & Atmosphere (EA)

Innovation in Design

Materials & Resources (MR)

Indoor Environment al Quality (IEQ)



TEMPERABLE
SOLAR CONTROL
LOW-E GLASS
NEUTRAL 62/44



ACOUSTIC LAMINATED GLASS

şişECAM

TEMPERABLE
SOLAR CONTROL
GLASS 20





TEMPERABLE
SOLAR CONTROL
LOW-E GLASS
NEUTRAL 62/44



ACOUSTIC LAMINATED GLASS



TEMPERABLE
SOLAR CONTROL
GLASS 20





SOLAR CONTROL LOW-E GLASS NEUTRAL 62/44



LAMINATED GLASS




șișecam TEMPERABLE **SOLAR CONTROL GLASS 20**





TEMPERABLE
SOLAR CONTROL
LOW-E GLASS
NEUTRAL 41/27

























of Glass – Antique Glass Art Collection






of Glass – Antique Glass Art Collection





of Glass – Antique Glass Art Collection






























SIŞECAM

LAMINATED GLASS OPAQUE



SİŞECAM
TENTESOL TITANIUM



GREEN























♥ of Glass – Experience Center





♥ of Glass – Experience Center







♥ of Glass – Experience Center





♥ of Glass – Experience Center





The of Glass





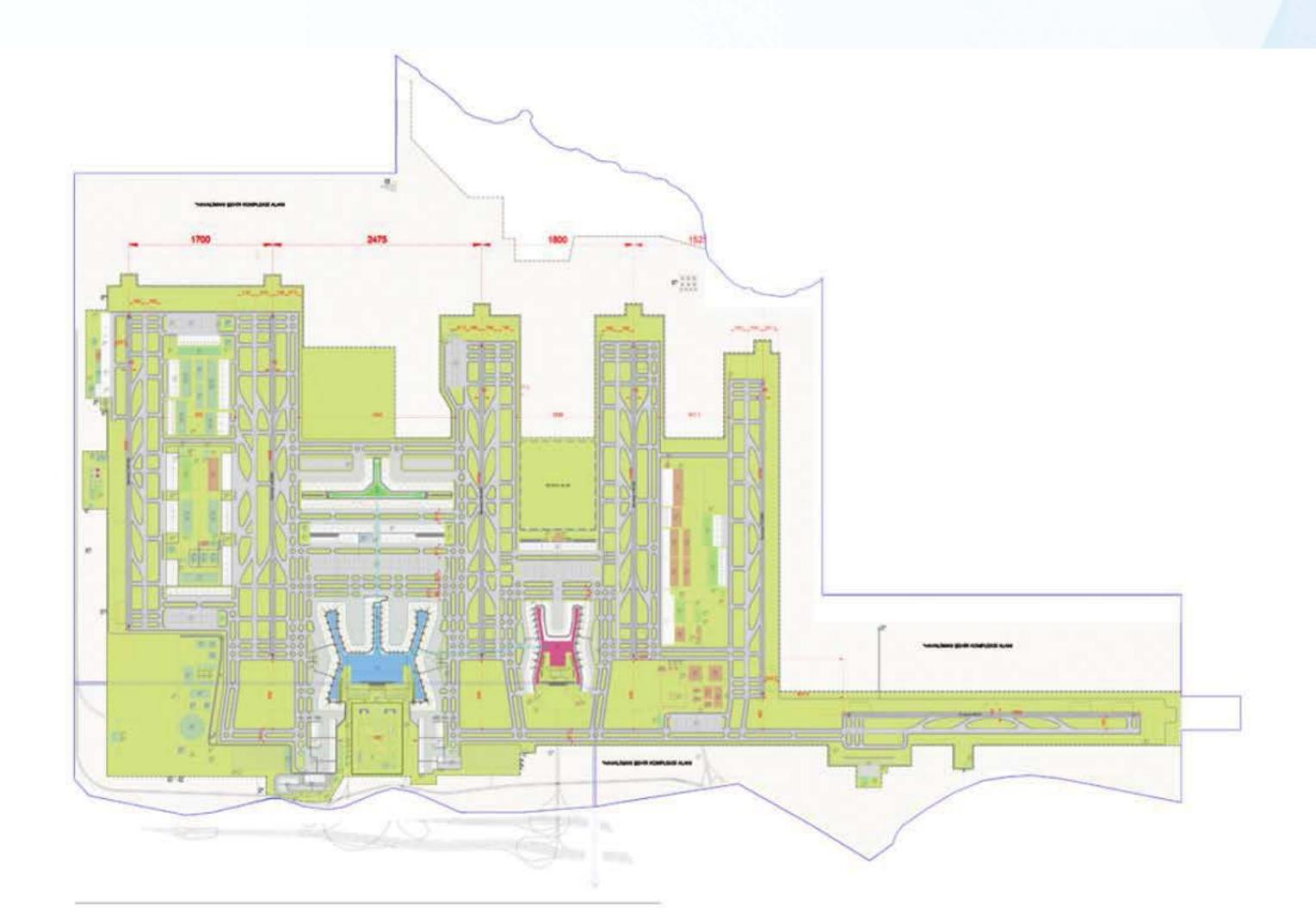




200 MILLION PASSENGER CAPACITY

6 DISTANCED
PARALLEL RUNWAY

1.3 MILLION M² 90 MILLION PASSENGER




			P	hase 1a	Phase 1b	Phase 2	Phase 3	Phase	4			
2015	2016	2017	2018	2019	2020	2021	2022	2023	2025	2026	2027	2028
















SİŞECAM
TEMPERABLE
SOLAR CONTROL
LOW-E GLASS

NEUTRAL 41/27

SİŞECAM

TEMPERABLE SOLAR CONTROL LOW-E GLASS

SİŞECAM

LAMINATED GLASS



SİŞECAM TEMPERABLE

TEMPERABLE
SOLAR CONTROL
LOW-E GLASS
NEUTRAL 41/27

ŞİŞECAM

TEMPERABLE
SOLAR CONTROL
LOW-E GLASS






SIŞECAM
TEMPERABLE
SOLAR CONTROL
LOW-E GLASS
NEUTRAL 41/27



TEMPERABLE SOLAR CONTROL LOW-E GLASS





Glass Solution Partner



Glass Colsultancy on Project Basis

Product Trainings





Technical Calculations





Glass Specification

Draft

How do we choose right glass?



